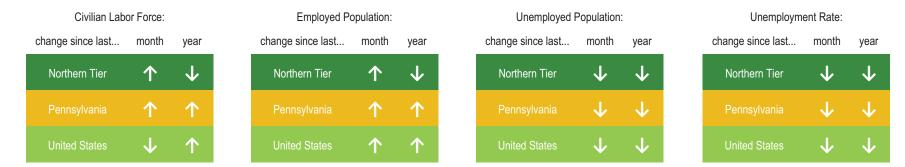
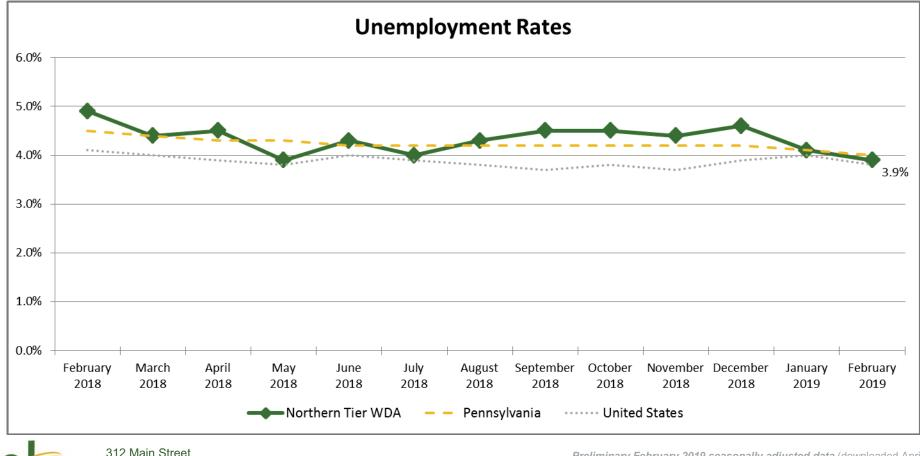
Northern Tier Labor Market Status Report -- February 2019





northern tier Towanda, PA 18848

570.265.1515 (P)

570.265.7585 (F) development www.northerntier.org

regional

planning &

commission

Preliminary February 2019 seasonally adjusted data (downloaded April 2019) Provided by the Center for Workforce Information and Analysis (CWIA), Pennsylvania Department of Labor and Industry. CWIA is not liable for the content as presented nor does CWIA necessarily endorse the statements made herein.

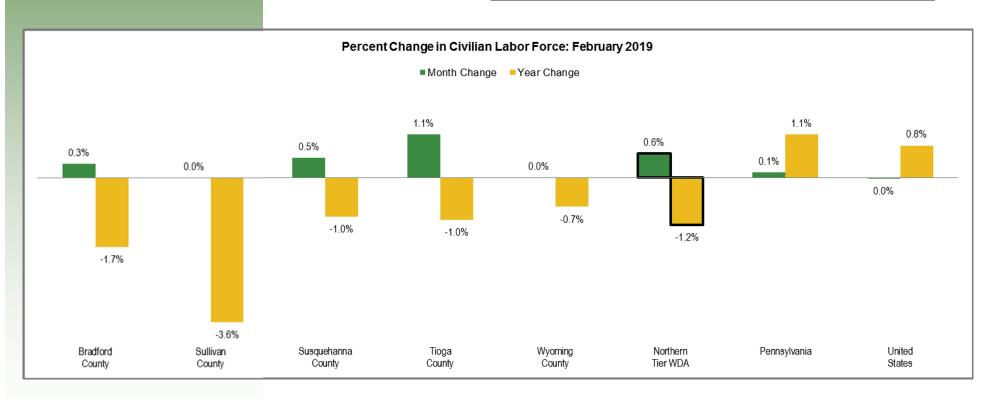
February 2019

Civilian Labor Force

Bradford County	28,800
Sullivan County	2,700
Susquehanna County	20,500
Tioga County	18,900
Wyoming County	13,800

The labor force is comprised of individuals who are working, waiting for a layoff to end, or are actively seeking work. The graph below highlights changes in the civilian labor force as a percentage of the area's total civilian labor force.

		Change Since	
	February 2019	January 2019	February 2018
Northern Tier	84,600	500	-1,000
Pennsylvania	6,469,000	8,000	68,000
United States	163,184,000	-45,000	1,284,000





Preliminary February 2019 seasonally adjusted data (downloaded April 2019) Vorkforce Information and Analysis (CWIA) Pennsylvania Department of Labor and Industry

Provided by the Center for Workforce Information and Analysis (CWIA), Pennsylvania Department of Labor and Industry. CWIA is not liable for the content as presented nor does CWIA necessarily endorse the statements made herein.

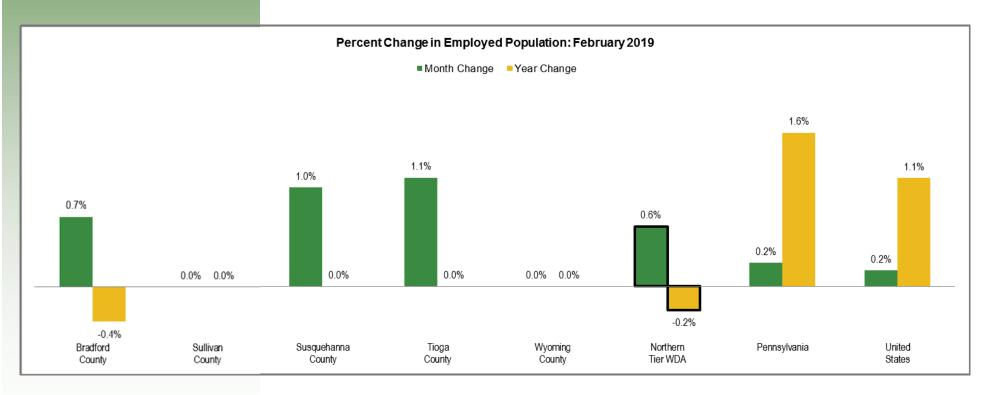
February 2019

Employed Population

Bradford County	27,800
Sullivan County	2,600
Susquehanna County	19,800
Tioga County	18,000
Wyoming County	13,200

The employed population includes individuals who are working. The graph below highlights changes in employment as a percentage of the area's total employment.

		Change Since	
	February 2019	January 2019	February 2018
Northern Tier	81,200	500	-200
Pennsylvania	6,209,000	15,000	97,000
United States	156,949,000	255,000	1,736,000





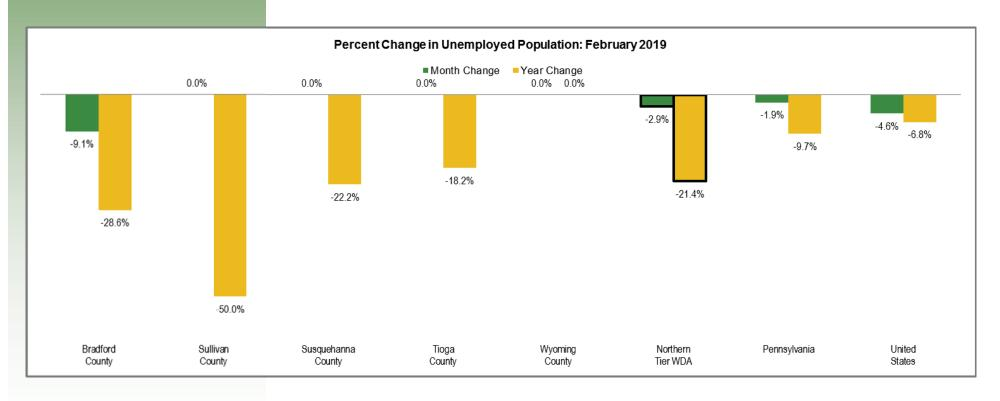
Preliminary February 2019 seasonally adjusted data (downloaded April 2019) Provided by the Center for Workforce Information and Analysis (CWIA), Pennsylvania Department of Labor and Industry. CWIA is not liable for the content as presented nor does CWIA necessarily endorse the statements made herein.

Unemployed Population

Bradford County	1,000
Sullivan County	100
Susquehanna County	700
Tioga County	900
Wyoming County	600

The unemployed population is made up of individuals who are not working, but are waiting for a layoff to end or are actively seeking work. The graph below highlights changes in unemployment as a percentage of the area's total unemployment.

T		Change Since	
	February 2019	January 2019	February 2018
Northern Tier	3,300	-100	-900
Pennsylvania	261,000	-5,000	-28,000
United States	6,235,000	-300,000	-452,000





Preliminary February 2019 seasonally adjusted data (downloaded April 2019) Provided by the Center for Workforce Information and Analysis (CWIA), Pennsylvania Department of Labor and Industry.

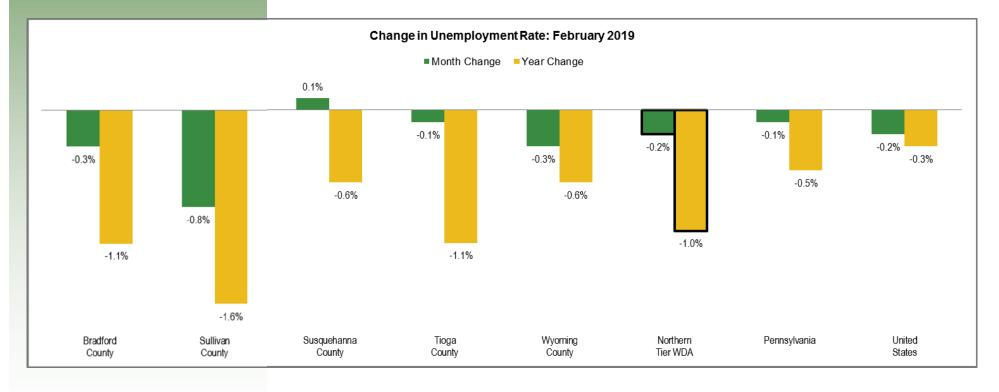
rovided by the Center for Workforce Information and Analysis (CWIA), Pennsylvania Department of Labor and Industry. CWIA is not liable for the content as presented nor does CWIA necessarily endorse the statements made herein.

February 2019

Unemployment Rates

	February 2019	January 2019	February 2018
Bradford County	3.6%	3.9%	4.7%
Sullivan County	3.9%	4.7%	5.5%
Susquehanna County	3.6%	3.5%	4.2%
Tioga County	4.7%	4.8%	5.8%
Wyoming County	4.0%	4.3%	4.6%
Northern Tier	3.9%	4.1%	4.9%
Pennsylvania	4.0%	4.1%	4.5%
United States	3.8%	4.0%	4.1%

The unemployment rate represents the proportion of individuals in the civilian labor force who are not working, but are waiting for a layoff to end or are actively seeking work. The graph below highlights changes in unemployment rates.





Preliminary February 2019 seasonally adjusted data (downloaded April 2019)

Provided by the Center for Workforce Information and Analysis (CWIA), Pennsylvania Department of Labor and Industry. CWIA is not liable for the content as presented nor does CWIA necessarily endorse the statements made herein.